

Industrial Process Control & Monitoring

- Patented Axial Ion Path® Reference
- Specialized pH Glass Formulations and **ORP Electrodes**
- Proprietary Low-Noise, High Temperature Signal Cable
- Sensors are Compatible with Most Major Manufacturer's Analyzers
- Industrial Mounting Options
- Industry Leading Pressure and **Temperature Ratings**
- NEW O-ring and Seal Options: Viton® Extreme™, EPDM & FFKM

Axial Ion Path® Reference

- · Patented design increases sensor life, accuracy and reliability
- High resistance to poison: Reduced calibration offset error
- Large surface area reference junction eliminates plugging issues
- · Eliminates error due to fluctuating pressure
- No exotic gel or polymer electrolyte which may be incompatible with the process

Specialized Electrode Glass Formulations & Styles

- High accuracy and lifespan in strong acids and bases
- · Coating resistant glass electrode reduces fouling
- Silica resistant option to eliminate bonding to glass
- Ruggedized hemispherical and flat glass options resist breaking



Compatibility with Most Major Vendor's Electronics

- Proven with major vendors of pH analyzers (Rosemount, ABB, Foxboro, E&H, Mettler Toledo, GLI/Hach,
- · Get higher accuracy and longer life in your application by upgrading the sensor

Industrial Mounting Options

- · Mounting fittings for sample line installations
- Submersible cleaners and scrubbers
- Ball Valve "Hot Tap" retraction solutions
- Variety of materials for corrosive applications

Highest Pressure & Temperature Ratings

- In-line sensor installation to 2,500 PSIG (172 BAR)
- Quick Change "Nut Lock" to 300 PSIG (20 BAR)
- Retractable "Hot Tap" to 300 PSIG (20 BAR)
- Process temperature to 266°F (130°C)

Архангельск (8182)63-90-72 Астана +7(7172)727-132 Белгород (4722)40-23-64 Брянск (4832)59-03-52 Владивосток (423)249-28-31 Волгоград (844)278-03-48 Вологда (8172)26-41-59 Воронеж (473)204-51-73 Екатеринбург (343)384-55-89 **И**ваново (4932)77-34-06 **И**жевск (3412)26-03-58 **К**азань (843)206-01-48

Калининград (4012)72-03-81 Калуга (4842)92-23-67 **К**емерово (3842)65-04-62 Киров (8332)68-02-04 Краснодар (861)203-40-90 Красноярск (391)204-63-61 Курск (4712)77-13-04 Липецк (4742)52-20-81 Магнитогорск (3519)55-03-13

Москва (495)268-04-70 Мурманск (8152)59-64-93 Набережные Челны (8552)20-53-41 Новосибирск (383)227-86-73 Орел (4862)44-53-42 Оренбург (3532)37-68-04 Пенза (8412)22-31-16 Пермь (342)205-81-47 Ростов-на-Дону (863)308-18-15 Рязань (4912)46-61-64 Самара (846)206-03-16 Санкт-Петербург (812)309-46-40 Саратов (845)249-38-78

Нижний Новгород (831)429-08-12

Новокузнецк (3843)20-46-81

Смоленск (4812)29-41-54 Сочи (862)225-72-31 Ставрополь (8652)20-65-13 Тверь (4822)63-31-35 Томск (3822)98-41-53 Тула (4872)74-02-29 Тюмень (3452)66-21-18 Ульяновск (8422)24-23-59 Уфа (347)229-48-12 **Ч**елябинск (351)202-03-61 Череповец (8202)49-02-64 Ярославль (4852)69-52-93

Performance Series

The Barben Analytical Performance Series products are 3rd generation combination pH/ORP electrodes targeted at harsh, industrial measurement applications. High pressures, strong chemicals, and elevated temperatures typically shorten the lifespan of conventional double-junction pH probes. In these applications the Performance Series sensor offers extended sensor lifespan, as well as decreased drift, and longer calibration intervals.

Each sensor is manufactured with our patented Axial Ion Path® reference technology, proprietary Low-Noise & High-Temp Signal Cable along with proprietary ruggedized, high temp and coat resistant glass formulations.

A wide selection of sensor body styles and process fittings in a variety of corrosion resistant materials allow direct replacement of short-lived OEM pH/ORP sensors. Barben Performance Series sensors are compatible with all major manufacturers of pH analyzers and transmitters. Upgrade your analytical measurement without the hassle and expense of replacing costly field instruments.

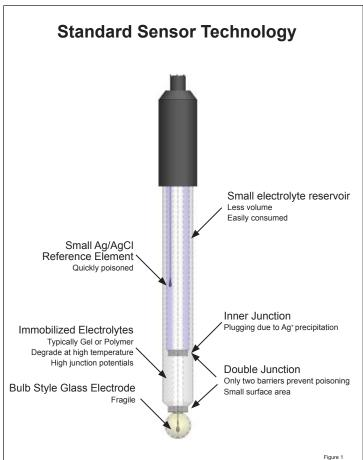
Typical Process Applications

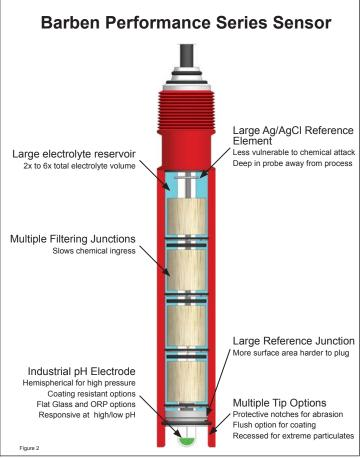
Many industrial processes shorten pH/ORP sensor lifespan. Barben Performance Series sensors excel in applications that may have the following characteristics:

- HaS (Sulfides)1
- High Ion-Strength Solutions
- Ammonia
- Heavy Metals [Ag, Pb, Hg]²
- Strong Caustics
- Strong Acids
- High Cyclic Pressures
- High Temperature
- Proteins¹
- Organics
- Mercaptans¹
- Cyanides¹
- lodides1
- Bromines

NOTES

- 1. Chemicals that react with Agr (Silver) and restrict traditional reference junction designs
- 2. Heavy metals which react with Ct (Chloride) and reduce the voltage potential of the sensor.





Industry Leading Reference Technology Axial Ion Path®

In 90% of industrial applications the reference cell is the cause of sensor failure. The typical industry standard "double junction" pH sensor (fig. 1) uses reference technology designed to minimize mixing of internal electrolyte and process liquid. This simplistic design is achieved by dividing the reference cell into two chambers, each protected with a porous junction. Once process liquid penetrates each junction, poisoning of the sensor may occur or the measurement signal may be impeded by plugging of the porous junction.

The Barben sensor (fig. 2) has a unique, patented reference cell design which combats these common problems.

Performance Series sensor's reference technology utilizes multiple innovations within the reference cell to greatly extend sensor life.

- · Multiple annular wood filtering junctions
- Axial Ion Path® Communication Disks
- · Large volume of electrolyte
- · Large surface area Ag/AgCl reference element
- · Teflon junction

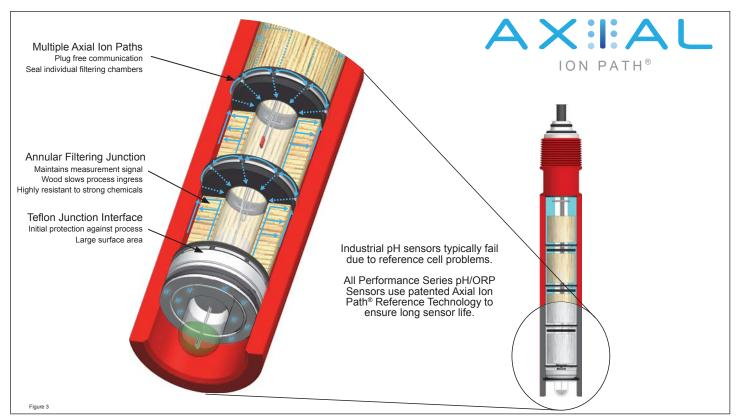
Each sensor uses multiple "solid-state" annular wood

filtering junctions. Wood's natural cellular makeup greatly slows the ingress of process liquid into the sensor. Each wood filtering junction chamber is separated by patented Axial Ion Path® communication disks. The communication disk seals each chamber while providing multiple electrolyte paths thus ensuring a reliable measurement signal.

Barben Performance Series sensors contain a much higher volume of KCI electrolyte than typically found in double junction sensors. More electrolyte provides on-going insurance against the leaching effects of fluctuating process pressure and temperature.

An oversized Ag/AgCl reference element is located near the rear of the sensor. This innovation serves two purposes. Distancing the reference element far from the sensor tip keeps it away from process chemicals. Over time, if chemicals such as sulfides were to penetrate within the sensor, then the large reference element is capable of withstanding long-term poisoning while maintaining a stable measurement.

As a final preventative measure, a porous Teflon insert placed at the tip of the sensor provides a large surface area to prevent plugging. Teflon also serves as a great initial barrier to chemical attack. All of these features combine to make the Performance Series sensors the best choice for industrial measurement applications.





Low Noise, High Temperature Cable

Since Performance Series sensors are often mounted directly into the process, all products are manufactured with proprietary low-noise, high temperature cable. Competitive designs may use low-temperature cable to reduce signal noise (thus de-rating the sensor). Alternately, when high temperature cable is improperly specified, triboelectric noise can cause signal error. Barben Analytical has developed a proprietary cable that can withstand 130°C (266°F) process temperatures while providing stable pH measurement.

Specialized Glass Formulations and Configurations

Barben glass pH measurement electrodes are designed with unique formulations to prevent coating and scaling. Additional coating resistant options further improve lifespan in strong caustic (NaOH) and silica applications. These specialty glass formulations are manufactured to precision impedance ranges to ensure the best balance between high strength signal, speed of response, structural integrity under high pressure, long life in high temperatures and extreme acid and caustic pH conditions. Unique billet style ORP electrodes completely eliminate glass from the process thus further eliminating potential breakage.

Industrial Grade Mounting Options and Accessories

Barben Analytical provides a comprehensive offering of accessories to ensure convenient, safe and economical installation into your applications. In-line, submersible and hot tap (retractable through a isolation ball valve) are all standard options. In-line sensors with quick change "Nut Lock" adapters, rated to 300 psig, allow for easy access for calibration or maintenance in an isolated sample stream. In-line high pressure housings allow for operations up to 2,500 psig. Hot-Tap or Ball-valve retraction systems, rated to 300 psig allow for direct use into process without the need for sample or bypass lines. We offer hardware in 316 Stainless, Titanium and Hastelloy C-276, sensor bodies in Kynar, CPVC and PEEK and seals in Viton® Extreme™, EPDM, and FFKM (Kalrez) to meet the specific demands of your process.

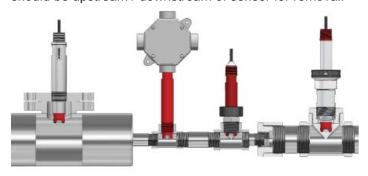
Interconnection with Existing pH and ORP Analyzers

Performance Series sensors are compatible with all major manufacturer's pH analyzers with voltage input. Temperature compensation options for PT100, PT1000, $3k\Omega$ (Balco), and 8550Ω (Honeywell) ensure full compatibility with existing analyzers. Now you can upgrade your process without replacing your field instrument. Wiring diagrams for many analyzers can be found at BarbenAnalytical.com.


Sensor Selection: Mounting

The first consideration when selecting a pH sensor is how will it be mounted into the process. Examples of various process mounting configurations are provided below.

In-line Sensor Mounting: In-line installations are common on sample streams off the main process. Isolation valves should be upstream / downstream of sensor for removal.

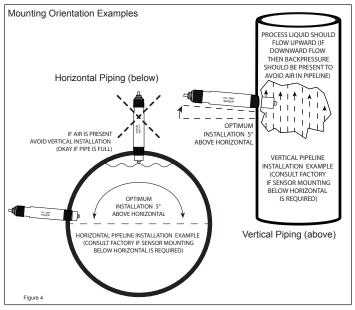


Hot Tap Sensor Mounting: Hot Tap refers to the ability to remove the sensor from the process while under pressure. A ball valve is used to isolate the sensor for removal.



Sensor Selection: Installation Mounting Orientation

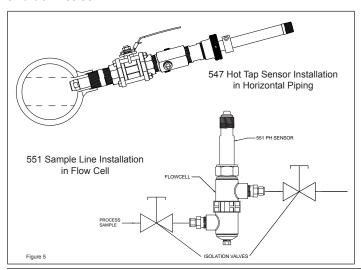
Sensor mounting for optimum performance should be considered prior to installation. The illustration below shows examples of vertical and horizontal installations.



Isolation

pH / ORP sensors require periodic removal for cleaning, calibration, and eventual sensor replacement. Consideration in the piping design should be given as to how to isolate the sensor from the process.

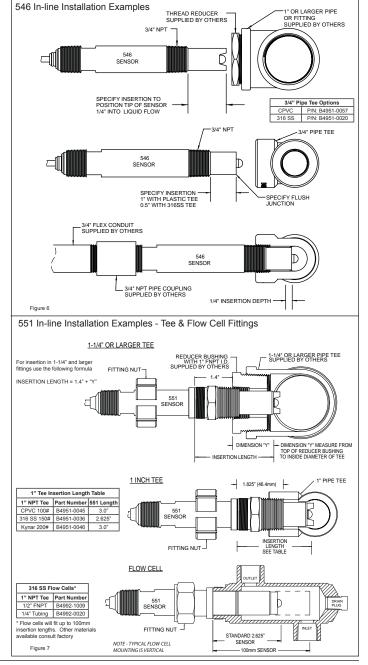
Hot tap retractable sensors are popular since they can be extracted from the flowing process, isolated with a ball valve, and then removed. If a non-retractable sensor is installed then isolation valves need to be installed upstream and downstream.



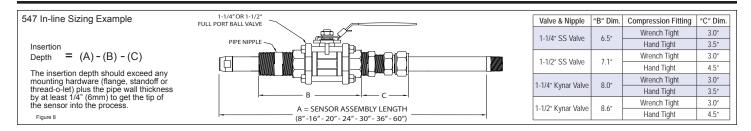
Insertion Depth

The depth that pH / ORP sensor protrudes into the pipeline can greatly affect the measurement. Applications where the sensor tip is recessed can lead to coating and slow response. In high particulate applications abrasion of the electrode can be a concern.

A typical installation goal is to get the sensor tip at least 1/4" (6mm) into the stream. At this depth coating issues lessen and response improves due to flow velocity. 546, 551 and 547 sensors offer a variety of insertion depths. Here are some guidelines.







Sensor Selection: Electrode Options

Code	Glass Type	Suggested Applications	Recommended Measurement Range	Recommended Temp Range	Maximum Temp Range
R CR	Industrial High Temp (Hemi) Industrial High Temp Coat Resist (Hemi)	Best choice for hi/low pH & high pressure. Coat resistant excels in NaOH. Hemispherical glass.	0 to 14 pH	15 to 100°C 59 to 212°F	15 to 130°C 59 to 266°F
FG CF	Flat Industrial Glass Flat Industrial Glass Coat Resist	Best choice for in-line slurries. Consult if rapid pressure changes are present.	0 to 14 pH	20 to 85°C 68 to 185°F	20 to 130°C 68 to 266°F
PX	Redox (ORP)	Flat Platinum (Pt) Billet. Non-glass. Easy to clean.	0 to ±1500mV	0 to 130°C 32 to 266°F	0 to 130°C 32 to 266°F
E CE	General Purpose General Purpose Coating Resist	Light to medium duty pH electrode for low temperature applications. Not for high pH.	2 to 11 pH	-10 to 40°C 14 to 104°F	-20 to 50°C -4 to 122°F
FA	Antimony (Sb) Non-glass Electrode	Antimony (metal) pH electrode for abrasives or HF acid or low temperature applications.	3 to 11 pH	-20 to 80°C -4 to 176°F	-20 to 80°C -4 to 176°F
FR	Fluoride / HF Acid (Hemi)	Resistant to etching by HF and other strong acids. Hemispherical pH glass.	1 to 14 pH	15 to 100°C 59 to 212°F	15 to 130°C 59 to 266°F
HR	Silica Resistant High Temp (Hemi)	Best choice for extreme pH where silica may coat traditional electrodes. Hemispherical glass.	1 to 14 pH	15 to 100°C 59 to 212°F	15 to 130°C 59 to 266°F
FH	Silica Resistant Flat Glass	Best choice for slurries and heavy fouling where silica may coat traditional glass electrodes.	1 to 14 pH	15 to 85°C 59 to 185°F	15 to 130°C 59 to 266°F

Sensor Selection: Additional Options

Temperature Compensation

= Most common electrodes

- PT100 RTD
- PT1000 RTD
- 3.01K Ohm RTD Balco
- 8550 Ohm (Honeywell / Leeds & Northrup)

Sensor Body Material

• Kynar PVDF: Red, White, or Blue based on model

PEEK: BeigeCPVC: Gray

= Special Application (Consult with factory)

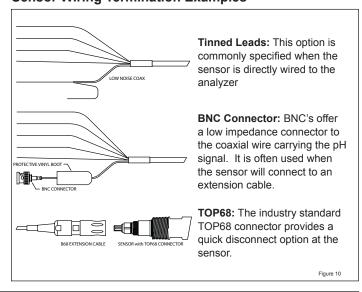
Sensor O-Ring Material

- Viton[®] Extreme[™] ETP-600S
- EPDM
- FFKM (perfluoro-elastomer: i.e. Kalrez)

Sensor Tip Examples



Sensor Wiring Termination Examples



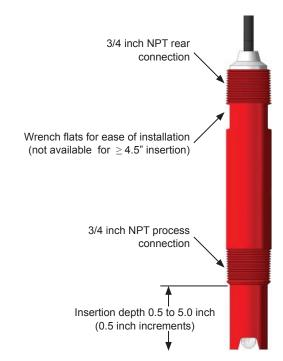
Model 546

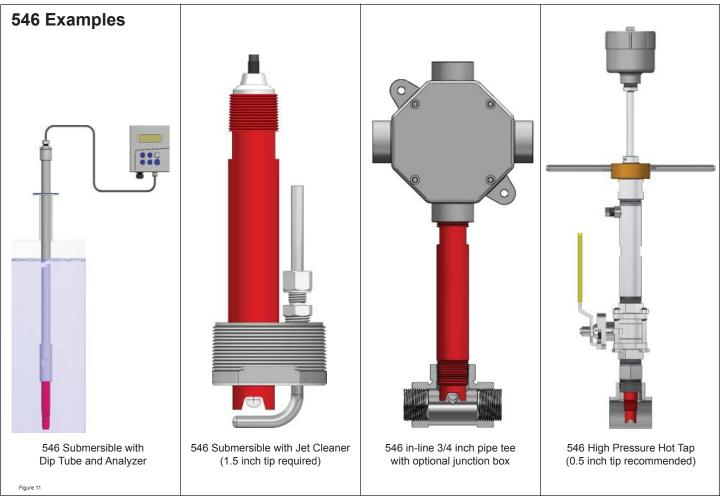
Threaded In-line, Submersible, High Pressure Hot Tap

The versatile Model 546 is suitable for in-line sample stream applications using the 3/4 inch NPT process connection. A similar 3/4 inch NPT connection on the rear of the sensor is used to mount the sensor in submersible and high pressure hot tap installations. With tip lengths from 0.5 to 5.0 inches the 546 sensor can fit through extended pipe nipples and flanges to reach into the process and provide optimum pH/ORP measurement.

Sensor	Installati	on Type
Material	3/4" In-line or Submersible*	High Pressure Hot Tap
Kynar (red / blue**)	150 PSIG @ 158°F (70°C) 40 PSIG @ 266°F (130°C)	300 PSIG @ 176°F (80°C) 40 PSIG @ 266°F (130°C)
CPVC (grey)	100 PSIG @ 167°F (75°C) 35 PSIG @ 212°F (100°C)	Not Recommended
PEEK (tan)	150 PSIG @ 158°F (70°C) 40 PSIG @ 266°F (130°C)	300 PSIG @ 176°F (80°C) 40 PSIG @ 266°F (130°C)

^{*} When using jet cleaner please consult accessories documentation for pressure ratings
** Blue Kynar (used with solution ground) not recommended in high pressure hot tap applications.







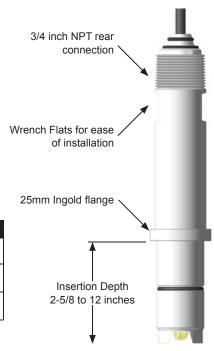
546 In-line / Submersible / High Pressure Hot Tap 3/4 inch NPT pH / ORP Sensors


Material	Axial lon Path	Body	Electrode	Tip	TC	Body Options	Insertion Depth	Cable	Reference Wire	Terminations			
Body Mate							•						
C B K	PVDF Kyr	nar	with Solution										
IX.	O-Ring Se			Jiouriu)									
	V	Viton® Ext	reme [™] ETP-	600S									
	1	EPDM	rfluoro -l+	mor)									
		Body Styl	rfluoro-elasto e	mer)									
		546		T Thread Inline/Submerged, Kynar/PEEK High Pressure for valve insertertion available to 300PSIG									
			-	2P0001 Cartridge; 2P0007 Installation Examples; 2P0034 Flow Installations)									
			Measuring I	Electrode Ruggedized, Hemi-glass (0 - 14 pH) 15 to 130°C (59 to 266°F)									
						ass (2 - 11 ph							
									to 50°C (-4 to 1				
			CF CR	-					to 130°C (68 to to 130°C (59				
			FA							H) -20 to 80°C (-4	to 176°F)		
			FG	Ruggedize	d, Flat-gl	ass (0 - 14 p	H) 20 to 130°	°C (68 to 266	°F)				
										30°C (59 to 266°F)		
			FH HR							(68 to 266°F) C (59 to 266°F)			
			PX						°C (32 to 266°				
						with Teflon		tion					
				FT GT		tip protection		on Ground (N	lot for High Pre	essure)			
					Dual Not		., with Goldin	o Ground (N	.o. ioi riigii rit	Journey .			
				LT		tch with Solut			Pressure)				
						None	ensation (TC	5)					
						Balco 3.01K	Ohm (2 Wire	e)					
					С	PT100 RTD	(3 Wire)	,					
						Honeywell 8		Nire)					
					K	PT1000 RTD Body Option							
						S	Standard Bo	ody 546					
						С			n, Kynar/PEEI		Control of the contro		
							0.5	epth from sr 0.5"	nall end of fro	ont pipe thread to	rront or body		
							1.0	1.0"					
							1.5	1.5"					
								2.0" (Kynar o 2.5" (Kynar o					
								3.0" (Kynar o					
								3.5" (Kynar					
								4.0" (Kynar 4.5" (Kynar (only) only, No Wrend	ch Flats)			
							5.0		only, No Wrend				
								Cable Confi	guration - Hig	gh Temperature,	Low Noise TPE Jacket		
										Preinstalled (for us use with junction I	se with B39 Extension cable when complete assembly is specified)		
										use with junction i ligh Pressure Hot			
								PH	TOP68 Quick	Disconnect Plug I	Head (PT100 Temp Compensation Only)		
									1' to 5' - Stand	dard			
									6' to 15' 16' to 30'				
								31 to 100	Longer lengt		sult factory for installation, application and leadtime. For lengths >30		
											n Box, Extension Cable and possible pre-amp.		
									Reference W		n coax shield (Common with BNC leads used with B39 Ext Cables)		
									E	Reference on sep	parate wire (Best choice for direct wiring to analyzers)		
									-	Lead Terminatio			
										BT BL	BNC (with tinned wires if sensor has temp comp) BNC (with #6 spade lug wires if sensor has temp comp)		
										B2	BNC (with #0 space log wires it sensor has terrip comp) BNC (with Molex for temp comp; use with B39 Ext Cables)		
										TT	All tinned lead wires		
										LL	All #6 spade lug wires		
										PT PP	TOP68 Quick Disconnect Plug Tail on cable All wire ferrules		
	<u> </u>						<u></u>						
MtI	AIP	Body	Elec	Tip	TC	Opt	Depth	Cable	Ref	Term			
В	V	546	R	DT	С	S	0.5	15	E	TT	Typical Sensor Configuration		

Model 551 **Quick Change In-line**

In some in-line applications sensor removal for routine cleaning or calibration becomes difficult due to conduit or cabling. The 551 Quick Change Sensor offers a unique method to extract the sensor through a "Nut Lock" Adapter system. The Nut Lock Adapter threads directly into 1 inch NPT process connections. Sensor length options up to 12 inches allows the sensor to fit through flanges and stand-off piping. The 551 sensor also includes a 3/4 inch rear connection for use in submersible applications.

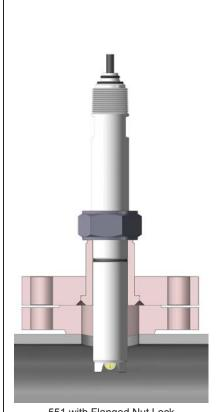
Sensor	Quick Change Nut Lock Adapter Style										
Material	Threaded plastic or metal body with hand nut	Threaded metal body with metal hex nut	Plastic body with metal hex nut (flanged or threaded mounting)								
Kynar	150 PSIG @ 158°F (70°C)	300 PSIG @ 176°F (80°C)	150 PSIG @ 73°F (25°C)								
(White)	40 PSIG @ 266°F (130°C)	40 PSIG @ 266°F (130°C)	25 PSIG @ 266°F (130°C)								
CPVC	100 PSIG @ 167°F (75°C)	100 PSIG @ 167°F (75°C)	150 PSIG @ 73°F (25°C)								
(grey)	40 PSIG @ 212°F (100°C)	40 PSIG @ 212°F (100°C)	50 PSIG @ 212°F (100°C)								











(Flow cell P/N B4992-1009)

551 with Flanged Nut Lock Adapter (P/N B4951-0066)

551 Quick Change In-line / Submersible pH / ORP Sensors

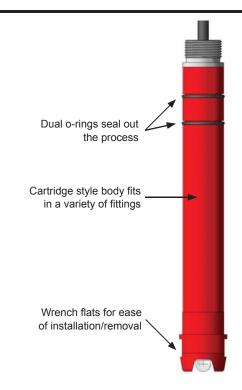
Material Body Mater	Axial Ion Path	Body	Electrode	Tip	тс	Body Options	Insertion Depth	Cable	Reference Wire	Terminations			
C	CPVC (no		with Solution	n Ground)									
В	PVDF Kyr	nar eal Materi	al										
			reme TM ETP:	-600S									
		EPDM											
	-	- "	rfluoro-elaston	omer)	er)								
				ge Inline, k	e Inline, Kynar available High Pressure to 300PSIG								
			Measuring	Electrode									
			R			glass (0 - 14							
			E CE		w Temp Hemi-glass (2 - 11 pH) -20 to 50°C (-4 to 122°F) ating Resistant, Low Temp Hemi-glass (2 - 11 pH) -20 to 50°C (-4 to 122°F)								
			CF						to 130°C (68				
			CR						15 to 130°C (5		44. 47095)		
			FA FG			lass (0 - 14 p				pH) -20 to 80°C (4 (0 176 F)		
			FR	Hydrofloui	ric Acid R	tesistant, Ru	ggedized, He	emi-glass (1	- 14 pH) 15 to	130°C (59 to 266°	'F)		
			FH HR							C (68 to 266°F) 0°C (59 to 266°F)			
			PX						30°C (32 to 26				
						with Teflon	•		,				
				FT		th no tip prot		Colution Co.	nd/4E0 DOLO	may otandard !-	contion don'th only)		
				GT DT	Dual Not		ection with S	olution Grou	HU(150 PSIG	nax. standard in	sertion depth only)		
				LT	Dual Not	tch with Solu		•	nax. standard	insertion depth	only)		
						ature Comp	ensation (T	C)					
						None Balco 3.01K	Ohm (2 Wir	e)					
						PT100 RTD							
						Honeywell 8 PT1000 RTI		Wire)					
						Body Optio							
						S	Standard Bo	-					
									on <mark>(Kynar onl</mark>) oter - SS316 w		nut 300 PSIG Max. (B4954-0022)		
											316 hex nut 150 PSIG Max. (B4953-0015)		
						D					& SS316 hex nut 300 PSIG Max. (B4954-0036) able with solution ground except with "N")		
							N			(only one with so			
								3.0"					
								3.5" 4.0" (actual	insertion dep	oth 3 94")			
								4.5" (Kynar		,			
								5.0" (Kynar					
								5.5" (Kynar 6.0" (Kynar					
								6.5" (Kynar					
								7.0" (Kynar					
								7.5" (Kynar 8.0" (Kynar					
							8.5	8.5" (Kynar	Only)				
								9.0" (Kynar 9.5" (Kynar					
							10.0	10.0" (Kynai					
							100	100mm					
							150 200	150mm (Kyı 200mm (Kyı					
								Cable Conf	iguration - Hi		Low Noise TPE Jacket		
								JB T			se with B39 Extension cable when complete assembly is specified)		
								T PH		use with junction Disconnect Plug	box Head(PT100 Temp Compensation Only)		
								1 to 5	1' to 5' - Stand		, , , , , , , , , , , , , , , , , , , ,		
									6' to 15'				
									16' to 30' Longer lengt	hs available. Cor	nsult factory for installation, application and leadtime. For lengths >30		
								31 to 100	feet, please of	consider Junction	n Box, Extension Cable and possible pre-amp.		
									Reference W		n coax shield(Common with BNC leads used with B39 Ext Cables)		
									E	Reference on sep	parate wire (Best choice for direct wiring to analyzers)		
										Lead Terminatio			
										BT BL	BNC (with tinned wires if sensor has temp comp) BNC (with #6 spade lug wires if sensor has temp comp)		
										B2	BNC (with Molex for temp comp; use with B39 Ext Cables)		
										TT LL	All tinned lead wires		
										PT	All #6 spade lug wires TOP68 Quick Disconnect Plug Tail on cable		
										PP	All wire ferrules		
MtI	AIP	Body	Elec	Tip	TC	Opt	Depth	Cable	Ref	Term			
В	V	551	R	DT	C	S	N N	15	E	TT	Typical Sensor Configuration		
											-		

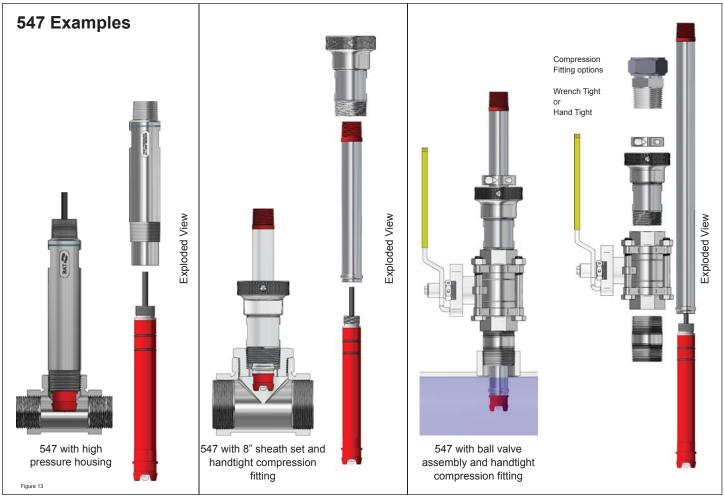
Model 547In-line, High Pressure In-line, Hot Tap Retractable

The Model 547 is a replaceable, cartridge style sensor. It is designed to fit into a variety of sensor holders for direct insertion into the process. When used with a metallic sheath the 547 sensor can provide variable insertion depth for hot tap ball valve installations as well as the ability to withstand pressures up to 2500 PSIG with Barben's high pressure housing assembly.

Sensor	Installati	on Type
Material	Threaded In-line High Pressure	Retractable
Kynar (red / blue*)	2500 PSIG @ 122°F (50°C) 50 PSIG @ 266°F (130°C)	150 PSIG @ 158°F (70°C) 40 PSIG @ 266°F (130°C)
CPVC (grey)	Not Recommended	100 PSIG @ 167°F (75°C) 35 PSIG @ 212°F (100°C)
PEEK (tan)	2500 PSIG @ 122°F (50°C) 50 PSIG @ 266°F (130°C)	150 PSIG @ 158°F (70°C) 40 PSIG @ 266°F (130°C)

^{*} Blue Kynar rated to 150PSIG @ 158°F (70°C) in threaded in-line high pressure applications.







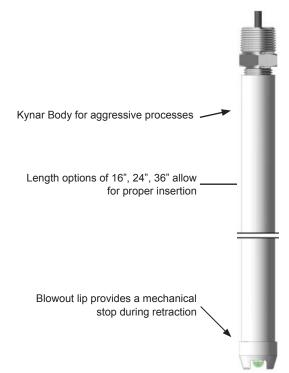
547 In-line, High Pressure In-line, Hot Tap Retractable pH / ORP Sensors

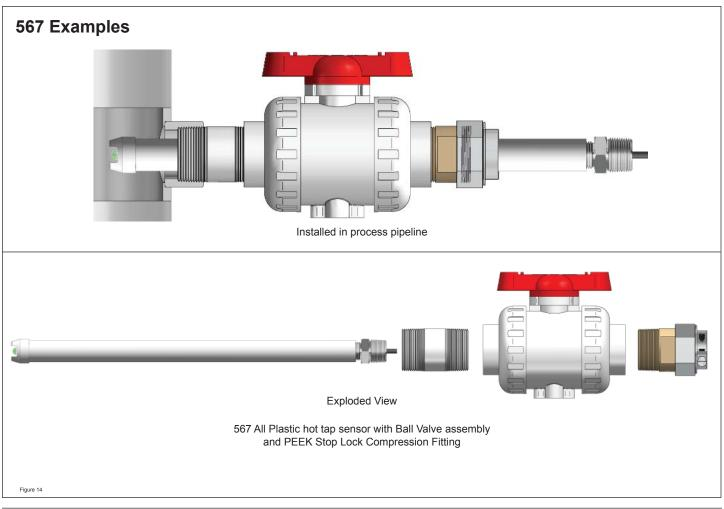
Material	Axial Ion	Body	Electrode	Tip	тс	Body	Insertion	Cable	Reference	Terminations	•	
Body Mat						Options	Depth		Wire			
C B	PVDF Ky	mar	with Solution									
К		Seal Materi	with Solutio									
	E	EPDM	rfluoro-elasto									
		Body Cor	nfiguration		e. Valve In:	s. Flow Cell.	Kvnar or PE	EK avail High	Pressure to 2	2500PSIG		
			Measuring R	Electrode Ruggediz	ed, Hemi-g	lass (0 - 14 p	H) 15 to 130	°C (59 to 26	6°F)			
			E CE	Coating R	esistant, L		mi-glass (2 -	11 pH) -20 t	o 50°C (-4 to			
	CF Coating Resistant, Ruggedized, Flat-glass (0 - 14 pH) 20 to 130°C (68 to 266°F) CR Coating Resistant, Ruggedized, Hemi-glass (0 - 14 pH) 15 to 130°C (59 to 266°F)											
			FA FG FR	Ruggediz	ed, Flat-gla	iss (0 - 14 pH	l) 20 to 130°	C (68 to 266°	°F)	H) -20 to 80°C (-4 30°C (59 to 266°F)	,	
			FH HR	Silica Res	istant Coa	ting, Rugged	ized, Flat-gla	ss (1 - 14 pH	l) 20 to 130°C	(68 to 266°F) C (59 to 266°F)	,	
			PX	Platinum	ORP, Flat		to +/-1500 r	nV) 0 to 130	°C (32 to 266°			
					Flush no t		, with Solutio	n Ground (N	ot for High Pre	essure)		
				DT LT		h with Solution			Pressure)			
					N	None						
					B C H	PT100 RTD	Ohm (2 Wir (3 Wire) 3550 ohm (2					
					K	PT1000 RT	D (3 Wire)					
						S C	Standard Bo High pressu	re certification	n, Kynar/PEI	EK only		
						В	A 8 in. 316 Stainless Steel sheath B 8 in. Titanium Grade 2 sheath					
						E	8 in. Hastell 16 in. 316 S 16 in. Titani	tainless Stee				
						G	16 in. Haste 20 in. 316 S	lloy C sheath	1			
						J	20 in. Titani 20 in. Haste					
						M	24 in. 316 S 24 in. Titanii	um Grade 2	sheath			
						Р	24 in. Haste 30 in. 316 S 30 in. Titani	tainless Stee	el sheath			
						R	30 in. Haste 36 in. 316 S	lloy C sheath	ı			
						U	36 in. Titanii 36 in. Haste	um Grade 2	sheath			
						W X	60 in. 316 S 60 in. Titani	tainless Stee	el sheath			
						Y		Hardware (S	Sensor O-Rin		s determines Assessory Hardware Material)	
							1 2	1" SS316 W	rench Tight C		(B4954-0001V, E, K) g + Clean-Cal-Purge Fitting 1-1/4" MNPT	
							3 4	1" SS316 V	Vrench Tight (Compression Fitting	g + Clean-Cal-Purge Fitting 1-1/2" MNPT g) + Clean-Cal-Purge Fitting 1-1/2" MNPT sion Fitting (B4954-0009V, E, K)	
							5 6	1" Titanium	Grade 2 Wrer	ch Tight Compres	sion Fitting + Clean-Cal-Purge Fitting 1-1/4" MNPT sion Fitting + Clean-Cal-Purge Fitting 1-1/2" MNPT	
							7 8	1-1/4" SS31	6 Hand Tight	Compression Fittin	itting (B4954-0002V, E, K) ng (B4954-0003V, E, K)	
							9 A	1-1/4" SS31	6 Hand Tight	Compression Fittin	ng + Clean-Cal-Purge Fitting 1-1/4" MNPT ng + Clean-Cal-Purge Fitting 1-1/2" MNPT	
							B C D	1-1/4" Titani	um Grade 2 F	land Tight Compre	ssion Fitting (B4954-0005V, E, K) ssion Fitting + Clean-Cal-Purge Fitting 1-1/4" MNPT	
							E F	1" Kynar (P\	/DF) Hand Tig		Fitting (B4954-0004V, E, K) Fitting (40PSIG Max) (40PSIG Max)	
								Cable Conf JB	iguration - Hi Junction Box	gh Temperature, (for use with B39 B	Low Noise TPE Jacket Extension cable when complete assembly is specified)	
								T2	8" Pigtail for (16" assy)	essure or SS Flow Cell)	
								T4	8" Pigtail for (8" Pigtail for (24" assy)		
								T6	8" Pigtail for (8" Pigtail for (8" Pigtail for (36" assy)		
								1 to 5	1' to 5' - Stan 6' to 15'			
								16 to 30	16' to 30' Longer leng		nsult factory for information and leadtime. For lengths >30 feet, please	
								31 to 100	Reference W	ire	sion Cable and possible pre-amp.	
									C E		n coax shield (Common with BNC leads used with B39 Ext Cables) avarate wire (Best choice for direct wiring to analyzers)	
										BT	ns BNC (with tinned wires if sensor has temp comp) BNC (with #6 spade lug wires if sensor has temp comp)	
										B2 TT	BNC (with Molex for temp comp; use with B39 Ext Cables) All Tinned Lead wires	
										PT	All #6 Spade Lug wires TOP68 Quick Disconnect Plug Tail on cable	
MtI	AIP	Body	Elec	Tin	TC	Opt	Depth	Cable	Ref	PP Term	All wire ferrules	
B	V	547	R	Tip DT	C	S	N N	15	E	TT	Typical Sensor Configuration	

Model 567 All Plastic Hot Tap Retractable

If your piping is corrosion resistant plastic, shouldn't your pH sensor be the same? The Model 567 is specifically designed for use in the most aggressive measurement applications. It is the only "All Plastic" hot tap retractable pH sensor available to the market. The 567 sensor uses a Kynar insertion body thus eliminating the metallic sheath typically used with cartridge style hot tap sensors. Not only can it withstand strong chemicals; the Kynar body provides a great solution in applications that build-up and adhere to metallic parts.

Sensor Material	Installation Type								
	Teflon or Kynar Compression Fitting	PEEK Stop Lock Compression Fitting							
Kynar (white)	40 PSIG @ 167°F (75°C)	100 PSIG @ 167°F (75°C) 35 PSIG @ 212°F (100°C)							







567 All Plastic Hot Tap Retractable pH / ORP Sensors

Material	Axial Ion Path	Body	Electrode	Tip	тс	Body Options	Insertion Depth	Cable	Reference Wire	Terminations					
Body Materi									•						
В			dustrial pH s	ensor											
		eal Materia													
			reme [™] ETP-600S												
		EPDM													
		- 4		elastomer)											
		-	figuration	ton tic (Kynar only) valve insertion											
				g Electrode											
			R		Ruggedized, Hemi-glass (0 - 14 pH) 15 to 130°C (59 to 266°F)										
			E				-20 to 50°C (r)						
			CE		-				50°C (-4 to 122	2°F)					
			CF	-			-		130°C (68 to 2						
			CR	-					o 130°C (59 to						
			FA	-						-20 to 80°C (-4 to	176°F)				
			FG				20 to 130°C			20 10 00 0 (1 10					
			FR					*	,	°C (59 to 266°F)					
			FH						20 to 130°C (6						
			HR						l) 15 to 130°C						
			PX	Platinum (ORP, Flat S	olid Billet (0	to +/-1500 m	V) 0 to 130°0	C (32 to 266°F)						
				Tip Confi	guration w	ith Teflon Li	quid Junctio	n							
				FT	Flush with	no tip protec	tion								
				DT	Dual Notel	h									
					Temperat	ure Compen	sation (TC)								
					N	None									
							Ohm (2 Wire	,							
							(3 Wire RTD	*							
							550 ohm (2 V								
					K) (3 Wire RTI	D)							
						Body Optio		di (Daalaaa							
						S F			ment Sensor)	on Fitting (B4953-	0017\/\				
						G				on Fitting (B4953- iting (B4953-0014)					
						G	Insertion De		ompression Fil	ung (64955-0014)	v)				
							16	16"							
								24"							
							36	36"							
									iguration - Hig	h Temperature. L	ow Noise TPE Jacket				
								1 to 5	1' to 5' Hi-tem						
								6 to 15	6' to 15' Hi-ten						
								16 to 30	16' to 30' Hi-te	· emp					
								31 to 100			sult factory for information and leadtime. For lengths >30 feet, please				
					consider Junction Box, Extension Cable and possible pre-amp. Reference Wire										
									E		parate wire (Best choice for direct wiring to analyzers)				
									<u> </u>	Lead Termination					
										TT	All Tinned Leads				
										PP	All Wire Ferrules				
Mtl	AIP	Body	Elec	Tip	TC	Opt	Depth	Cable	Ref	Term					
В	V	567	R	DT	С	S	16	15	E	TT	Typical Sensor Configuration				

Sensor Replacement Cross Reference

Because of their improved longevity in harsh processes, Barben Performance Series Sensors allow the user to upgrade their process measurement simply by changing out their existing sensor. Barben pH/ORP sensors are fully compatible with most major manufacturer's analyzers. The cross reference guide below provides some basic guidelines on changing out sensors. Consult technical support for additional information on replacing competitive sensors.

Vendor	Vendor Model	Temperature Compensation	Barben Model	Barben Application Notes						
	TB551 Next Step		551	Use standard "N" insertion depth, may require Nut Lock adapter						
	TB556 Next Step		546							
ABB	TB557 Next Step	3kΩ Balco	547	547 will fit directly into ABB retractable sheath						
(Formerly TBI)	TB561 Next Step	PT100	551							
	TB564 Next Step		554	Consult factory on special Barben 554 Sensor						
	TB567 Next Step		547	Request use of Barben high pressure sensor housing						
	ST924 DynaProbe		551	Use standard "N" insertion depth						
	ST856 / ST956 DynaProbe	3kΩ Balco	546	Use either 0.5" or 1.0" insertion depth						
Broadley-James	ST873 / ST973 DynaProbe	PT100	551	Use 551 with Nut Lock Adapter, 547 with 8" sheath and wrench tight compression fitting can also be used						
	ST864 DynaProbe	PT1000	554	Consult factory on special Barben 554 Sensor						
	ST857 / ST977 DynaProbe		547	Barben 547 will fit directly into Broadley-James retractable sheath						
	ST851 / ST951 DynaProbe		551	Use standard "N" insertion depth. May require Nut Lock adapter						
	CPF81 / CPF82	PT100	546	1" insertion with notched tip, 0.5" insertion with flush tip						
Hauser	NOTE - Many E&H Sensor are		nm (PG13	1.5) standard. These sensors use adapters to mount into the process. Consult us on application						
Foxboro	PH10 Dolphin (3/4" inline)	3kΩ Balco PT100 PT1000	546	If PH10 uses 1" bushing then consider Barben 551 or 547 with 8" sheath and wrench tight compression fitting						
(Invensys)	871A (1" Inline)	PT100 PT1000	551	Foxboro 871A uses 1" NPT process connection. Barben 551 Sensor with Nut Lock Adapter for inline applications						
	871PH	PT1000	551	871PH uses a twist lock in-line connection. Consult Barben on fitting size for 551 sensor						
	pHD Sensors (DPD, DRD, PD, and RD)	NTC 300 Ω	551	Verify temperature sensor options transmitter can accept						
Hach	LCP Sensors (6028)		546	Verify temperature sensor options transmitter can accept, Hach Sensor has 1.5" NPT process connection thus fittings may be needed to mount Barben 546 sensor in process.						
	DPC/DRC/PC1/PC2/PC3/RC1 /RC2 Combination Probes	PT1000	546	1" insertion depth						
	InPro 4501	PT100 PT1000	551	Needs 1" NPT Nut Lock Adapter						
Mettler Toledo	InPro 4550	PT100 PT1000	551	Needs 1" NPT Nut Lock Adapter						
	NOTE - Many Mettler Toledo Sensors are based on the 12mm (PG13.5) standard. These sensors use fittings to mount into the process. Consult Barben on application									
	385 / 385+		547	Barben 547 with 16" sheath (Rosemount sheath is Titanium but other materials can be used)						
	389	3kΩ Balco PT100	551	Rosemount 389 uses 1" NPT process connection. Barben 551 Sensor with Nut Lock Adapter for inline applications						
	3900	11100	551 546	Rosemount 3900 has both 3/4" and 1" threads on sensor body. Select Barben 546 if 3/4" threads are used. Select Barben 551 with Nut Lock Adapter if 1" NPT threads are used						
Rosemount	3300 PERpH-X		547	Barben 547 with 8" sheath (Rosemount sheath is Titanium but other materials can be used)						
	3400 PERpH-X	PT100	547	Barben 547 with 24" or 36" sheath (Rosemount sheath is Titanium but other materials can be used)						
	3500 PERpH-X		551	Rosemount 3500 uses 1" NPT process connection. Barben 551 Sensor with Nut Lock Adapter for inline applications						
	372	PT100	546	Use 546 with 2" insertion depth. This sensor for HF Acid applications thus consider "FR" glass or Antimony electrode						
	2714/2715/2716/2717	3kΩ Balco	551	Signet offers additional fittings for in-line mounting						
	2774/2775/2776/2777	3kΩ Balco PT1000	546	1" insertion with notched tip, 0.5" insertion with flush tip. Signet offers additional fittings for in-line mounting						
Signet	2724 / 2726		546	1" insertion with flush tip, 1.5" with notched tip. Signet offers additional fittings for in-line mounting						
	2764/2765/2766/2767	3kΩ Balco PT1000 NTC 300 Ω	551	Signet offers additional fittings for in-line mounting						
	FU20		546	FU20 probes use a variety of adapters. Consult Barben on how sensor is mounted						
Yokogawa	FU24	PT1000	551	FU24 probes use a variety of adapters. Consult Barben on how sensor is mounted						
i Okogawa	PH20	FITOUU	551	PH20 probes use a variety of adapters. Consult Barben on how sensor is mounted						
	PH97		547	Barben 547 with 8" or 24" sheath (Yokogawa sheath is Titanium but other materials can be used)						

Архангельск (8182)63-90-72 Астана +7(7172)727-132 Белгород (4722)40-23-64 Брянск (4832)59-03-52 Владивосток (423)249-28-31 Волгоград (844)278-03-48 Вологда (8172)26-41-59 Воронеж (473)204-51-73 Екатеринбург (343)384-55-89 Иваново (4932)77-34-06 Ижевск (3412)26-03-58 Казань (843)206-01-48 Калининград (4012)72-03-81 Калуга (4842)92-23-67 Кемерово (3842)65-04-62 Киров (8332)68-02-04 Краснодар (861)203-40-90 Красноярск (391)204-63-61 Курск (4712)77-13-04 Липецк (4742)52-20-81 Магнитогорск (3519)55-03-13 Москва (495)268-04-70 Мурманск (8152)59-64-93 Набережные Челны (8552)20-53-41 Нижний Новгород (831)429-08-12 Новокузнецк (3843)20-46-81 Новосибирск (383)227-86-73 Орел (4862)44-53-42 Оренбург (3532)37-68-04 Пенза (8412)22-31-16 Пермь (342)205-81-47 Ростов-на-Дону (863)308-18-15 Рязань (4912)46-61-64 Самара (846)206-03-16 Санкт-Петербург (812)309-46-40 Саратов (845)249-38-78 Смоленск (4812)29-41-54 Сочи (862)225-72-31 Ставрополь (8652)20-65-13 Тверь (4822)63-31-35 Тула (4872)74-02-29 Тюмень (3452)66-21-18 Ульяновск (8422)24-23-59 Уфа (347)229-48-12 Челябинск (351)202-03-61 Череповец (8202)49-02-64 Ярославль (4852)69-52-93